

When the greater good drives power, you do more, you give more. But only those with the strength of character tread this path. For this road is made for those with passion, guts and a steely resolve to achieve perfection.

This is the road that forces you to push your own boundaries and challenge expectations. Live actively in spirit, thought and lifestyle. Go out there. Get things done. And do **WHATEVER IT TAKES** to empower everyone.



The Tata Hexa's IMPACT Design Philosophy uses elements created across studios in the United Kingdom, Italy and India. This philosophy brings together design elements to create an immediate impact on first sight and a lasting impression over time. This is displayed in the exciting, expressive and extraordinary details on the exteriors. And exemplified in the inviting, intelligent and intouch interiors of the Hexa. All to perfectly complement your effortless style.

CONTEMPORARY SUV SILHOUETTE

A dynamic floating roof and a wraparound chrome feature line with the Hexa embossing gives the Hexa its signature look.





TATA SIGNATURE GRILLE

A chrome humanity line perfectly accentuates the dual-coloured bumper with the Tata Signature Grille, and creates a bold impact.



SMOKED PROJECTOR HEADLAMPS

Smoked projector headlamps complement the assertive front fascia of the Hexa and give focused illumination for better visibility.



STRIKING DAYTIME RUNNING LIGHTS (DRLs)

Ice cube patterned DRLs seamlessly integrated with stylised fog lamps for striking style and added safety.





SCULPTED INDULGENT SEATS

Premium Benecke-Kaliko™ upholstery with contrast stitches and accentuated bolsters that feel like a perfectly tailored suit.



AMBIENT MOOD LIGHTING

Choice of 8 colours for in-cabin lighting with illumination control and customisation to match your every mood and sets the stage for your drive.



Under the hood beats the heart of a beast. Stab the pedal and you'll realise the Hexa is powered for whatever the road throws at it. Courtesy of testing the Hexa over 8 lakh km in extreme conditions, across 3 continents. So, whether you are on the road or off it, this is the vehicle that matches your confidence and calibre.

VARICOR 400 ENGINE

Advanced next-gen 2.2L VARICOR 400 diesel engine mated to 6-speed manual and automatic transmission delivers a class leading 400 Nm torque and 156 PS power, for a drive like no other.





AUTO

- Automatically adapts to the surface conditions and provides excellent driving stability and traction.
- Engine pepped to full power and ESP tuned for excellent manoeuvrability.



COMFORT

- Cruise over highways for a relaxed drive with efficient performance.
- Perfect balance of power and mileage with optimised fuel utilisation.



DYNAMIC

- Adapts to offer a sporty driving experience.
- Engine pepped to full power with late intervention of ESP for an exhilarating driving performance.



ROUGH ROAD

- Adapts to optimise its drivability over rough terrains.
- Intelligent traction control and braking negates the wheel spin for excellent control.



6-SPEED MANUAL TRANSMISSION WITH SUPER DRIVE MODES

First-in-segment* Super Drive Modes offered on the manual transmission variants, give you the confidence to negotiate any terrain with ease and come in concert with mood lighting.



NEW GEN AUTOMATIC TRANSMISSION

The 6-speed automatic transmission featuring the **Sports Mode with Auto-sensing Race Car Performance**which adapts to your spirited driving pattern, delivering an enthralling performance.



ALL WHEEL DRIVE (AWD)

Electronically controlled All Wheel Drive (AWD) system by Borg Warner™ with the Torque on Demand feature to enhance your off-road driving experience.



Experience fine acoustics in motion and discern every note with the custom designed Harman[™] system. With over 1000 hours of acoustic perfecting, it truly feels like a concert.

Stay connected, stay entertained and stay amazed with a hextraordinary suite of apps. With that and so much more, it's no wonder that every drive is an experiential adventure.



CONNECTIVE★T INFOTAINMENT SYSTEM BY HARMAN™

Exclusively designed 5" touchscreen system with voice command recognition, video playback and superior connectivity features, ensures that you and your entertainment are never far apart.

Juke-Car App



NaviMaps App



Tata Smart Remote App




CONNECTIVEXT APP SUITE

Navigate with integrated 3D maps using screen mirroring technology with the NaviMaps App. Let every passenger take part in creating a common playlist with the Juke-Car App using mobile hotspots. Control everything from the audio and lighting, to the media screen with the Tata Smart Remote App. Everything from fun to function, at your fingertips.



10 SPEAKER JBL™ SYSTEM

Enjoy a 320 Watt DSP amplifier that powers 10 strategically located high fidelity speakers including a specially designed subwoofer, that creates a theatre-like experience.



Power is best handled responsibly. And it's only natural that the Hexa comes packed with a comprehensive safety suite that ensures vehicle stability and absolute safety. So be rest assured, you're secure and in control, wherever your drive takes you.

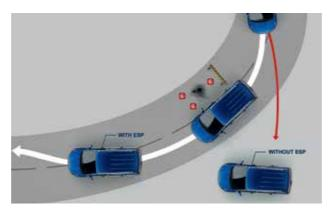
6 AIRBAGS

Front, side and curtain airbags - absolute safety for every occupant.



HILL HOLD CONTROL AND HILL DESCENT CONTROL

Hill Hold Control (HHC) automatically activates to prevent the vehicle from rolling backwards on up-hill drives. Hill Descent Control (HDC) controls descent on inclined surfaces for added safety.



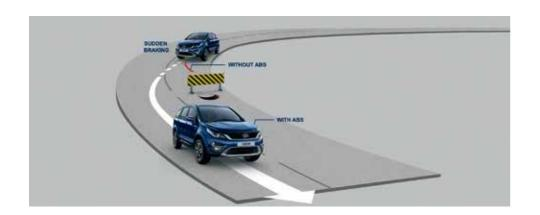
ELECTRONIC STABILITY PROGRAM (ESP)

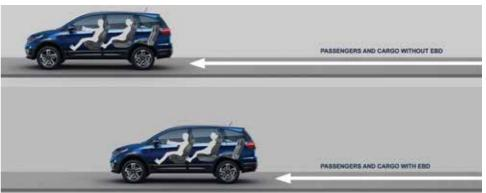
ESP with roll-over mitigation to monitor driving stability and traction to turn difficult roads into easy drives.



TRACTION CONTROL SYSTEM

Acts as a control system to prevent excessive wheel slip, which ensures minimal loss of traction and maintains your grip on the road.





ANTI-LOCK BRAKING SYSTEM (ABS) WITH ELECTRONIC BRAKE-FORCE DISTRIBUTION (EBD)

ABS with Electronic Brake-force Distribution optimises braking distance and warrants vehicle stability, making sure you are always in control of your drive.



While the Hexa is built to challenge every terrain, inside every detail is crafted to spell comfort. Step in and uncover a world of features to keep the outside world, outside.

8-WAY ADJUSTABLE DRIVER SEAT

Personalise the seat using horizontal, vertical, angular recline and lumbar controls to ensure the most comfortable seating position for you.





FLEXI SEAT CONFIGURATION

The 2nd row is offered with the option of Captain or Bench seats. The 2nd & 3rd rows are available with multiple folding configurations that can release up to 671L of space.



AUTOMATIC CLIMATE CONTROL WITH DUAL HVAC

Automatically maintains cabin temperature with personalised air flow and speed control through AC vents in each row.





AUTOMATIC HEADLAMPS

The headlamps switch on instantly and automatically when they sense that the light outside is dim, so that your focus on the road stays sharp and bright.



RAIN SENSING WIPERS

These intelligent and automatic wipers work with 7 speed modes for varying rain intensity to keep your visibility high, no matter what.



POWER ADJUSTABLE ORVM

Electrically adjustable and foldable Outer Rear View Mirrors with demister add to your convenience.



CRUISE CONTROL

Enhance your highway experience with Cruise Control available at the touch of a button.



INTUITIVE UTILITY SPACES

Thoughtfully designed utility spaces for all three rows and a cooled glovebox add function and form to your drive.



ADVANCED DRIVER INFORMATION SYSTEM (DIS)

A progressive twin pod instrument cluster with 3.5" TFT screen and multi-coloured graphical user interface brings all vital vehicle information to you, in the most convenient way possible.



SUN BLINDS

In-built retractable blinds for 2nd row windows protect passengers from the sun to make them feel more comfortable than ever.



SMART USB CHARGER

Enables fast charging depending on the profile of the device plugged.

Suspension	Y 6-Speed								
Engine Type 2.2 LTR. VARICOR 320 2.2 LTR. VARICOR 400 Fuel, Emission Norm Diesel, BS IV Capacity, Cylinders 2179 cc, 4 Cylinders Max Power: PS@RPM 150PS@4000 Max Torque: Nm@RPM 320Nm@1500-3000 Transmission Type 5-Speed 6-Speed 6-Speed 6-Speed 6-Speed 6-Speed 6-Speed Manual Manual Manual Automatic Automatic Dimensions Length x Width x Height (mm) 4788 x 1903 x 1791 Wheelbase (mm) 2850 Ground Clearance (mm) 200 Turning Circle Radius (m) 5.75 Brakes Front, Rear Disc, Disc Suspension	6-Speed								
Type 2.2 LTR. VARICOR 320 2.2 LTR. VARICOR 400 Fuel, Emission Norm Diesel, BS IV Capacity, Cylinders 2179 cc, 4 Cylinders Max Power: PS@RPM 150PS@4000 156PS@4000 Max Torque: Nm@RPM 320Nm@1500-3000 400Nm@1700-2700 Transmission Type 5-Speed 6-Speed 6-Speed 6-Speed 6-Speed Automatic Automatic Automatic Manual Manual Manual Automatic Automatic Automatic September 1900 Dimensions Length x Width x Height (mm) 4788 x 1903 x 1791 Wheelbase (mm) 2850 Ground Clearance (mm) 200 Turning Circle Radius (m) 5.75 Brakes Disc, Disc Suspension									
Fuel, Emission Norm Capacity, Cylinders Max Power: PS@RPM 150PS@4000 Max Torque: Nm@RPM 320Nm@1500-3000 Transmission Type 5-Speed 6-Speed 6-Speed 6-Speed 6-Speed 6-Speed 6-Speed Manual Manual Manual Automatic Automatic Dimensions Length x Width x Height (mm) 4788 x 1903 x 1791 Wheelbase (mm) Ground Clearance (mm) 200 Turning Circle Radius (m) 5-Type Type Type									
Capacity, Cylinders 2179 cc, 4 Cylinders Max Power: PS@RPM 150PS@4000 156PS@4000 Max Torque: Nm@RPM 320Nm@1500-3000 400Nm@1700-2700 Transmission Type 5-Speed 6-Speed 6-Speed 6-Speed 6-Speed Automatic Automatic Automatic Dimensions Length x Width x Height (mm) 4788 x 1903 x 1791 Wheelbase (mm) 2850 Ground Clearance (mm) 200 Turning Circle Radius (m) 5.75 Brakes Disc, Disc Front, Rear Disc, Disc									
Max Power: PS@RPM 150PS@4000 156PS@4000 Max Torque: Nm@RPM 320Nm@1500-3000 400Nm@1700-2700 Transmission Type 5-Speed Manual Manual Manual Manual Manual Automatic Automatic Dimensions Length x Width x Height (mm) 4788 x 1903 x 1791 Wheelbase (mm) 2850 Ground Clearance (mm) 200 Turning Circle Radius (m) 5.75 Brakes Front, Rear Disc, Disc Suspension									
Max Torque: Nm@RPM 320Nm@1500-3000 400Nm@1700-2700 Transmission Type 5-Speed for Speed									
Transmission Type 5-Speed Manual Manual Manual Manual Manual Automatic Automatic 6-Speed G-Speed G-Speed G-Speed G-Speed Manual Manual Automatic Automatic 4 Automatic Automatic Automatic Automatic Automatic Numptions Length x Width x Height (mm) 4788 x 1903 x 1791 4788 x 1903 x 1791 Wheelbase (mm) 2850 4788 x 1903 x 1791 Ground Clearance (mm) 200 5.75 Turning Circle Radius (m) 5.75 5.75 Brakes Disc, Disc 5.75 Suspension 5.75 5.75									
Type 5-Speed Manual 6-Speed Manual Manual Manual Automatic Au									
Manual Manual Manual Automatic Automatic Dimensions Length x Width x Height (mm) 4788 x 1903 x 1791 Wheelbase (mm) 2850 Ground Clearance (mm) 200 Turning Circle Radius (m) 5.75 Brakes Front, Rear Disc, Disc Suspension									
Dimensions Length x Width x Height (mm) 4788 x 1903 x 1791 Wheelbase (mm) 2850 Ground Clearance (mm) 200 Turning Circle Radius (m) 5.75 Brakes Front, Rear Disc, Disc Suspension Disc, Disc	Manual								
Length x Width x Height (mm) 4788 x 1903 x 1791 Wheelbase (mm) 2850 Ground Clearance (mm) 200 Turning Circle Radius (m) 5.75 Brakes Disc, Disc Suspension									
Wheelbase (mm) 2850 Ground Clearance (mm) 200 Turning Circle Radius (m) 5.75 Brakes Front, Rear Disc, Disc Suspension									
Ground Clearance (mm) 200 Turning Circle Radius (m) 5.75 Brakes Front, Rear Disc, Disc Suspension									
Turning Circle Radius (m) 5.75 Brakes Front, Rear Disc, Disc Suspension									
Brakes Front, Rear Disc, Disc Suspension									
Front, Rear Disc, Disc Suspension									
Suspension									
•									
Front Double Wishbone Type with Coil Springs									
250200 11000000 1360 11000000000000000000000	Double Wishbone Type with Coil Springs								
Rear Coil Spring Type 5 Link Rigid Axle Suspension	Coil Spring Type 5 Link Rigid Axle Suspension								
Tyres									
Size 16" Steel 16" Steel 19" Alloys 16" Steel 19" Alloys	19" Alloy								
Type 235/70 R16 235/70 R16 235/55 R19 235/70 R16 235/55 R19	9 235/55 R								
Fuel Tank									
Capacity (litres) 60									
FEATURES XE XM XT XMA XTA	XT 4x4								
Brief Description MT, 4x2 MT, 4x2 MT, 4x2 AT, 4x2 AT, 4x2	MT, 4x4								
Exteriors XE XM XT XMA XTA	XT 4x4								
Dual Coloured Bumpers • • • •	•								
Muscular Body Claddings • • • •	•								
Tata Signature Front Grille with Chrome Humanity Line Platinum Silver • • • •	•								
Black-out Door Frame	•								
Floating Roof • • • • •	•								
Integrated Rear Spoiler • • • •	•								
Front & Rear Bumper Skid Plates Grey Brilliant Silver Brilliant Silver Brilliant Silver Brilliant Silver Brilliant Silver									
Chrome Plated Twin Exhausts	•								
Body Coloured ORVMs X • • •	•								
Body Coloured Outer Door Handles X • Chrome Insert • Chrome Insert									

Ebony Black Piano Black

Chrome

Tailgate Applique

Chrome

Chrome

Piano Black

Exteriors	XE	XM	XT	XMA	XTA	XT 4x4
Rear Luggage Step Plate	Ebony Black	Ebony Black	Chrome	Ebony Black	Chrome	Chrome
Roof Rails	Х	Х	•	Х	•	•
19" Machined-cut Alloy Wheels	Х	Х	•	Х	•	•
Front Fog Lamps	X	Х	•	Х	•	•
Rear Fog Lamps	•	•	•	•	•	•
Smoked Projector Headlamps	•	•	•	•	•	•
Daytime Running Lights (DRL)	Х	Х	•	Х	•	•
Wraparound LED Tail Lamps	•	•	•	•	•	•
Chrome Door Belt Line with HEXA Shark Fin Bran	ding •	•	•	•	•	•
Interiors	XE	XM	XT	XMA	XTA	XT 4x4
Premium Sporty Black Interiors	•	•	•	•	•	•
Seat Upholstery	Full Fabric	Full Fabric	Premium Benecke-Kaliko [™] Upholstery	Full Fabric	Premium Benecke-Kaliko [™] Upholstery	Premium Benecke-Kaliko™ Upholstery
Leather Wrapped Steering Wheel	Х	Х	•	Х	•	•
Door Trim Inserts	Х	X	Premium Benecke-Kaliko™ Inserts	X	Premium Benecke-Kaliko™ Inserts	Premium Benecke-Kaliko™ Inserts
Soft-touch Dashboard with HEXA Branding	•	•	•	•	•	•
Metallic Scuff Plates with HEXA Branding	•	•	•	•	•	•
Gear Shift Knob with Chrome Inserts	•	•	•	•	•	•
Chrome Inner Door Handles	•	•	•	•	•	•
Illuminated Ring around Ignition Key Slot	•	•	•	•	•	•
Front & Rear Cabin Lamp with 2 Spotlights	•	•	•	•	•	•
Interior Lamps with Theatre Dimming	•	•	•	•	•	•
Infotainment	XE	XM	XT	XMA	XTA	XT 4x4
ConnectNext Infotainment System by Harman™	•	Χ	Χ	X	X	Χ
ConnectNext Touchscreen Infotainment System by Harman™	Х	•	•	•	•	•
AM/FM, USB, AUX IN, iPod [™] Connectivity	•	•	•	•	•	•
Bluetooth™ Connectivity	•	•	•	•	•	•
Speaker System	6 Speaker System (4 Speakers + 2 Tweeters)	8 Speaker System (4 Speakers + 4 Tweeters)	10 Speaker JBL™ System (5 Speakers + 4 Tweeters + 1 Subwoofer)	8 Speaker System (4 Speakers + 4 Tweeters)	10 Speaker JBL™ System (5 Speakers + 4 Tweeters + 1 Subwoofer)	10 Speaker JBL [™] System (5 Speakers + 4 Tweeters + 1 Subwoofer)
Steering Mounted Controls - Audio, Phone, Cruise	Audio, Phone	Audio, Phone	Audio, Phone, Cruise	Audio, Phone	Audio, Phone, Cruise	Audio, Phone, Cruise
Speed Dependent Volume Control	•	•	•	•	•	•
USB/SD Card Video Playback & Image Viewer	Х	•	•	•	•	•
Voice Command Recognition & SMS Read-out	Х	•	•	•	•	•

Next-Gen Technology	XE	XM	ΧТ	XMA	ATX	XT 4x4
Super Drive Modes	Χ	Auto, Comfort, Rough Road	Auto, Comfort, Dynamic, Rough Road	Х	Х	Auto, Comfor Dynamic, Rough Road
Sports Mode with Race Car Function	Χ	Χ	Χ	•	•	Χ
Forque on Demand 4x4	Χ	Х	Х	Х	Х	•
Customisable Multi-coloured Ambient Mood Lighting	Χ	•	•	•	•	•
ConnectNext App#	•	•	•	•	•	•
NaviMaps App#	•	•	•	•	•	•
Juke-Car App#	•	•	•	•	•	•
Tata Smart Remote App#	Χ	•	•	•	•	•
Tata Smart Manual App#	•	•	•	•	•	•
nstrument Cluster	XE	XM	ХТ	XMA	XTA	XT 4x4
win Pod Instrument Panel with Chrome Ring	•	•	•	•	•	•
Oriver Information System (DIS) with Multi-coloured TFT Screen	•	•	•	•	•	•
Super Drive Modes Display in Theme Colour	Χ	•	•	X	Х	•
Automatic Drive Modes Display in Theme Colour	Х	Х	Χ	•	•	•
Average & Instantaneous Fuel Efficiency	•	•	•	•	•	•
Distance to Empty	•	•	•	•	•	•
Average Speed	•	•	•	•	•	•
Outside Temperature	•	•	•	•	•	•
Gear Shift Indicator & Recommender	•	•	•	•	•	•
llumination Adjustment	•	•	•	•	•	•
Service Reminder (Distance/Time)	Χ	•	•	•	•	•
Door Ajar Warning	•	•	•	•	•	•
Safety & Security	XE	XM	ХТ	XMA	XTA	XT 4x4
Dual Airbags (Driver+Co-driver)	•	•	•	•	•	•
Side & Curtain Airbags	Χ	Х	•	X	•	•
Co-driver Airbag Deactivation & Off Indicator	•	•	•	•	•	•
Electronic Stability Program (ESP) with Roll-over Mitigation	Х	X	•	Х	Х	•
raction Control System	Χ	Х	•	X	Х	•
Hill Hold Control (HHC)	Χ	Х	•	In-built	In-built	•
Hill Descent Control (HDC)	Х	Х	•	Х	Х	•
ABS with Electronic Brake-force Distribution (EBD)	•	•	•	•	•	•
Engine Drag-torque Control	•	•	•	•	•	•
Corner Stability Control	•	•	•	•	•	•
lydraulic Brake Assist	Х	Х	•	X	Χ	•
Disc Brakes on all Wheels	•	•	•	•	•	•
Perimetric Alarm	•	•	•	•	•	•
Child Safety Lock on Rear Doors	•	•	•	•	•	•
Comfort & Convenience	XE	XM	XT	XMA	XTA	XT 4x4
II Power Windows	•	•	•	•	•	•
III Express-down Windows	Driver Only	Driver Only	•	Driver Only	•	•
<u>'</u>	• Driver Only	• Driver Only	•	• Driver Only	•	
Yower Window Operation- 3 Mins after Ignition Off	•	•		•	•	•
	•	•	•	•	•	•
Adjustable Tilt Steering Fully Automatic Temperature	•	•	•	•	•	•
Control (FATC) with Dual HVAC	Manual	Manual	•	Manual	•	•
Rear AC Vents on Floor Console	•	•	•	•	•	•
Rear AC Vents on Pillars (2 nd & 3 rd Row) vith Blower Speed Control	•	•	•	•	•	•
Reverse Parking Sensor	Χ	•	•	•	•	•
Reverse Parking Camera	Χ	Х	•	Х	•	•
2	Х	Х	•	Х	•	•
Cruise Control	^	/ /				
Automatic Headlamps (Light Sensing)	X	X	•	X	•	•

