# **Enabling Mahindra Custom Skills**

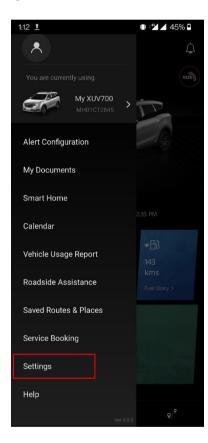
# Prerequisite –

- User needs to have the Alexa app installed in their phone.
- User needs to have the AdrenoX Connect app installed & registered in their phone.

# SOP for Enabling Mahindra Custom Skills

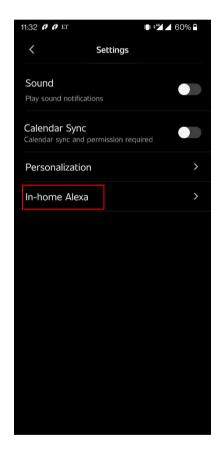
#### **STEP 1 -**

- Log in to the AdrenoX Connect App
- Press the hamburger menu on top right corner to open the menu tray
- Open 'Settings'



#### **STEP 2 -**

Click on 'In-Home Alexa' under the Settings menu



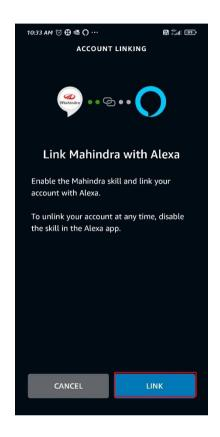
# STEP 3 -

- Click on 'Continue'
- This will redirect to the Amazon Alexa app



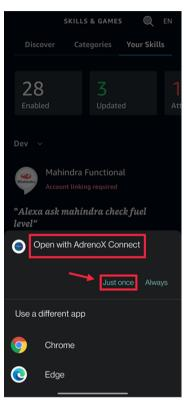
# STEP 4 -

- User needs to link their Amazon Account with the AdrenoX Connect App
- Click on the 'Link' button



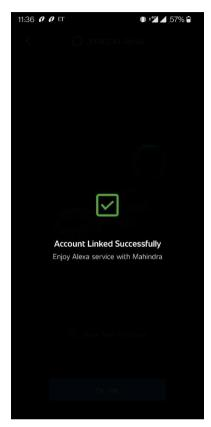
# STEP 5 -

 Once linked, open the AdrenoX Connect app through the pop-screen as shown



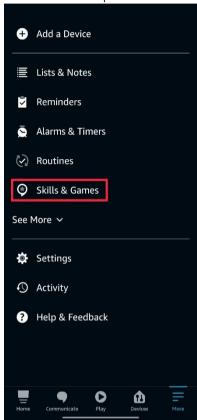
# *STEP 6 –*

Account linked successfully will be displayed



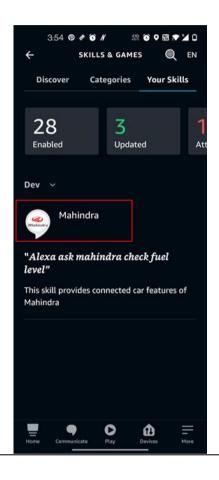
# STEP 7 -

- Now open the Amazon Alexa app to grant permissions for the Mahindra Skills
- Click on 'More' Button to open the menu tray in Amazon Alexa app
- Open 'Skills & Games' option



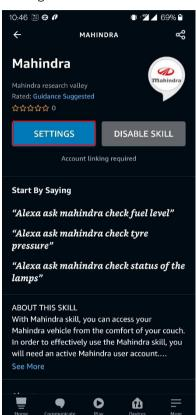
# STEP 6 -

- Go to 'Your Skills' section
- Click on 'Mahindra' Skill



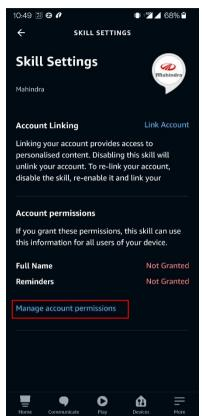
# STEP 7 -

• Click on 'Settings'.



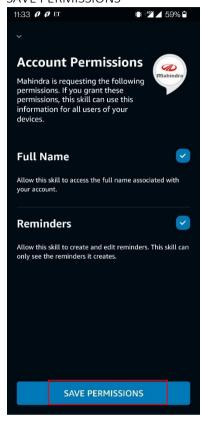
#### STEP 8 -

Click on 'Manage account permissions'



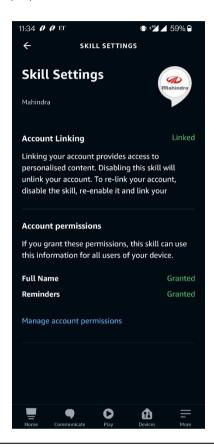
#### STEP 9 -

- Check or tick all the boxes to provide/grant permission to access the respective fields
- Click on 'SAVE PERMISSIONS'



#### STEP 10 -

• Once permissions are granted the following screen will be displayed.



#### STEP 11 -

Once this is done, user can experience or use the Remote Commands through Alexa enabled devices

Refer the Annexure appended below for the list of commands.

# ANNEXURE - Remote Command available after enabling Mahindra Custom Skills.

The Mahindra Custom skills for Alexa should be used in the specific syntax while asking or giving any remote command every time in an active session:

The correct syntax is as follows:

- "Alexa, Open Mahindra" >> followed by the desire command
- "Alexa, ask Mahindra to" >> followed by the desire command
- "Alexa,tell Mahindra to" >> followed by the desire command

The Remote Commands which can be used with the Mahindra Custom Skills for Alexa are classified in 2 categories:

- 1. **Remote Commands 1** These are the general commands that does not require 4-digit Remote Pin to authenticate the user.
- 2. Remote Commands 2 These commands require the user to confirm the 4-digit Remote Pin through voice (Set in AdrenoX Connect App for Remote Vehicle Controls Operations) for authentication before executing the command.

REMOTE COMMANDS -1 (Do not require 4 Digit Remote Pin for authentication)					
Category	Commands	Category	Commands		
Check Distance to empty	<ol> <li>Check my fuel level</li> <li>Check my fuel status</li> <li>How long can I drive?</li> </ol>	Document Wallet	<ol> <li>Check expiry date of driving license</li> <li>Check the expiry date of PUC certificate</li> <li>When will my insurance policy expire?</li> <li>Check expiry date of registration certificate in document wallet</li> </ol>		
Find my car	<ol> <li>Find my car</li> <li>Where did I park my car?</li> <li>Get the location of my car</li> <li>Locate my car</li> </ol>	Live Tracking	<ol> <li>Track my car</li> <li>Get my car's live location</li> <li>Get live location</li> </ol>		
Search My Car	1. Search my car 2. Turn on car finder	Ecosense*	<ol> <li>How is my driving</li> <li>what is my current score?</li> <li>How can I improve my driving score?</li> <li>Tips to improve my driving score</li> <li>Read my current score</li> </ol>		

REMOTE COMMANDS -1 (Do not require 4 Digit Remote Pin for authentication)					
Category	Commands	Category	Commands		
Check Door Status	<ol> <li>Check the door status</li> <li>Are any doors open?</li> <li>Are my front/Rear doors open?</li> <li>Check front left/right door status</li> <li>Check Rear left/right door status</li> <li>Check hood door status</li> </ol>	Trip History/Summary	<ol> <li>Get details of trip on last </li> <li><ay></ay></li> <li>which was the last trip</li> <li>Get last trip summary</li> <li>Tell be trip history/summary</li> </ol>		
Check Tyre Pressure	<ol> <li>Check tyre pressure</li> <li>How's my tyre pressure?</li> <li>Check front right/left tyre pressure</li> <li>Check rear left/right tyre pressure</li> </ol>	Weekly Report	<ol> <li>Get the weekly report</li> <li>What is my weekly report?</li> <li>Get my car's weekly report</li> <li>Give my weekly report</li> <li>Get the weekly report for previous week/last month/ any specific date/ no of weeks/months</li> <li>Get the weekly report for last three months?</li> </ol>		
Check Light Status	<ol> <li>Check the status of my lights</li> <li>Check lamp status</li> <li>Check park lamp status</li> <li>Check hazard lamp status</li> <li>Are my headlights on?</li> </ol>	Parking Lot Suggestion	<ol> <li>Find the nearest parking lot</li> <li>Where can I park the car</li> <li>I want to park my car</li> <li>find a space to park my car</li> </ol>		
Check Odometer	<ol> <li>Check odometer status</li> <li>How much distance did this car travel?</li> <li>How many kilometres my car travelled so far?</li> </ol>	Restroom Suggestion	<ul><li>1. Find the nearest restroom</li><li>2. Check if there are any restrooms near my current location?</li><li>3. Are there any restrooms nearby?</li></ul>		
Read AC Status	<ol> <li>Is my AC ON?</li> <li>What is my AC status?</li> <li>What is the in-car temperature?</li> </ol>	Fuel Station Suggestion	locate nearby fuel station     search fuel station		
Read Temperature Status	<ol> <li>what is the temperature inside the car?</li> <li>Check the temperature inside the car?</li> <li>Read temperature status?</li> </ol>	Service Station Suggestion	<ol> <li>Suggest me nearby service station</li> <li>Find mahindra service station</li> </ol>		

REMOTE COMMANDS -1 (Do not require 4 Digit Remote Pin for authentication)					
Category	Commands	Category	Commands		
Seat Belt Status	<ol> <li>Check seat belt status</li> <li>Get driver seat belt status</li> <li>Check my passenger seat belt status</li> </ol>	Checklist Reminder	<ol> <li>Add a reminder</li> <li>Set a reminder</li> <li>Get the checklist for <day></day></li> <li>Checklist for tomorrow</li> </ol>		
Journey Planner	1. Plan my journey 2. Plan my journey from <place> to <place>, tomorrow at <time> AM/PM. 3. Plan a personal trip from <place> to <place>, next <day> at <time> AM/PM. 4. Plan a trip to <place> on next <day>.</day></place></time></day></place></place></time></place></place>				
Get Journey Details:	<ol> <li>Which is the next journey</li> <li>List me upcoming trips</li> </ol>				

<sup>\* -</sup>Applicability may vary based on the variant

RE	REMOTE COMMANDS -2 (Require 4 Digit Remote Pin for authentication)				
Category	Commands	Category	Commands		
Remote Start	<ol> <li>Start my car</li> <li>Start my vehicle</li> <li>Start the Engine</li> </ol>	Remote Lamp	1. Turn ON/OFF hazard lamp 2. Turn ON/OFF head lamp		
Remote Stop	<ol> <li>Stop the car</li> <li>Stop the vehicle</li> <li>Stop the Engine</li> </ol>	Remote Door	Lock/unlock my car door     Open/Close my car door		
Remote climate control (Can be executed only after remote vehicle start)	<ol> <li>Start the engine and set temperature to 21 degree</li> <li>Celsius</li> <li>Start the engine and set temperature to default</li> </ol>	Remote Window	1. Open/Close my car window		
Remote Lamp	1. Turn ON/OFF hazard lamp 2. Turn ON/OFF head lamp	Remote Skyroof Control	1. Open/ Close Sunroof /Skyroof 2. Lock/ Unlock Sunroof /Skyroof		
Remote Door	1. Lock/unlock my car door 2. Open/Close my car door	My Car Information	<ol> <li>Open my car info?</li> <li>What is my car colour?</li> <li>What is my car variant?</li> <li>What is my car make?</li> <li>What is my car capacity?</li> <li>What is my fuel type?</li> <li>What is my registration number?</li> <li>What is my car warranty start date?</li> <li>Read my car info?</li> </ol>		

NOTE - Incorrect Remote PIN attempts more than 3 times will lock the PIN and user needs to reset it using the AdrenoX Connect mobile app

# In car controls (Works only inside the car with or without internet connection)

- 1. Increase Volume Alexa increase volume
- 2. Decrease Volume Alexa, Decrease Volume
- 3. Mute Alexa, mute
- 4. Unmute Alexa, unmute
- 5. Increase Brightness Alexa, Increase Brightness
- **6. Decrease Brightness -Alexa, Decrease Brightness**
- 7. Maximum Brightness Alexa, Maximum Brightness
- 8. Minimum Brightness Alexa, Minimum Brightness
- 9. Bluetooth Audio- Alexa, play from BT audio
- 10. FM-Alexa, play FM Radio
- 11. AM-Alexa, play AM Radio
- 12. USB-Alexa, play from USB
- 13. Play Media Alexa, resume music
- 14. Pause Media -Alexa, Pause song
- 15. Next Song -Alexa, Next Song
- 16. Previous Song -Alexa, Previous Song
- 17. Tune to FM/AM Station / Favourite -Alexa, tune to 93.5
- 18. Exit navigation/Route -Alexa, Exit navigation
- 19. Open Sunroof -Alexa, Open Sunroof
- 20. Close Sunroof -Alexa, Close Sunroof
- 21. Open Windows (will open only driver seat window)
- 22. Close Windows (will close only driver seat window)
- 23. AC ÓN -Alexa, turn ON AC
- 24. AC OFF -Alexa, Turn OFF AC
- 25. Reduce Fan Speed Alexa, Reduce Fan Speed
- 26. Increase Fan Speed Alexa, Increase Fan Speed
- 27. Maximum Fan Speed Alexa set fan speed maximum
- 28. Minimum Fan Speed Alexa set fan speed minimum
- 29. Increase Temperature Alexa, Increase Temperature
- **30.** Decrease Temperature Alexa, Decrease Temperature
- 31. Increase Temperature by X degrees Alexa, Increase Temperature by 5 degrees
- 32. Decrease Temperature by X Degrees Alexa, Decrease Temperature by 5 Degrees
- 33. Set Temperature to specific value Alexa, Set Temperature to [Specific Value]

What are all different Online commands categories Alexa Support?

Following are the Online command categories for Alexa (Works only with internet connection inside the car)

- 1. Search for location Alexa, Search for location
- 2. Search for POI Restaurants Alexa, search nearby restaurants/ coffee shop
- 3. Search for POI Fuel Stations Alexa, nearby Fuel Stations
- 4. Search for POI ATM Alexa, nearby ATM
- 5. Search for POI Rest Area Alexa, near by rest area
- 6. Search for POI Hospital Alexa, nearby hospital
- 7. Navigate to the location Alexa, Navigate to the
- 8. General Information Enquiry Alexa, tell me about Chennai/ tell me about Sachin Tendulkar 9. Weather updates Alexa, how is the weather today
- 10. Online content streaming Alexa, tell me a story
- 11. Online music from Specific MSP Alexa, play music/ Bollywood songs
- 12. News Updates Alexa, news update/ today's news
- 13. Alexa Home Control Alexa, turn on hallway light (make sure account has smart home device like bulb etc. are synced)
- 14. Alarm, Timer, Řeminders Alexa, reminder to pick up dad tomorrow at 10 AM/ Set alarm for 6 AM tomorrow
- 15. To do list, Shopping list Alexa, add pen to shopping list