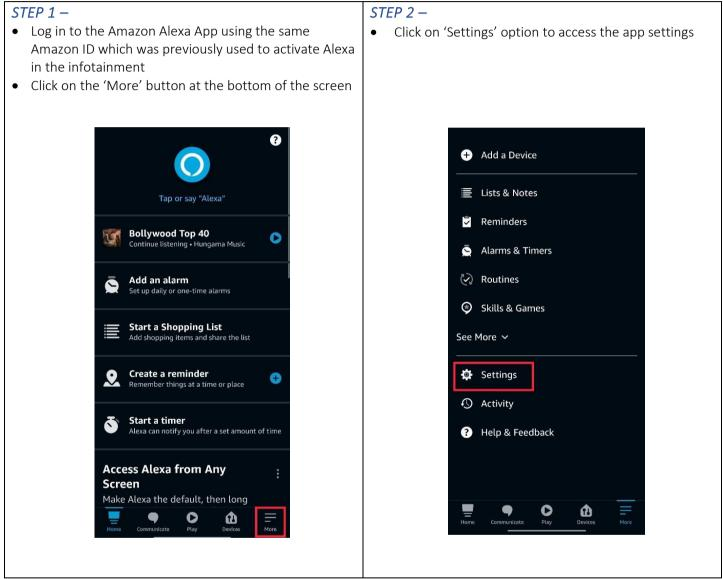
Setting Preferred Music Streaming Services for Playing Music through Alexa

Prerequisite -

- KYC is registered in the Mahindra Mobility Cloud (MMC) & Alexa activated in the infotainment
- User needs to have the Alexa app installed in their phone.

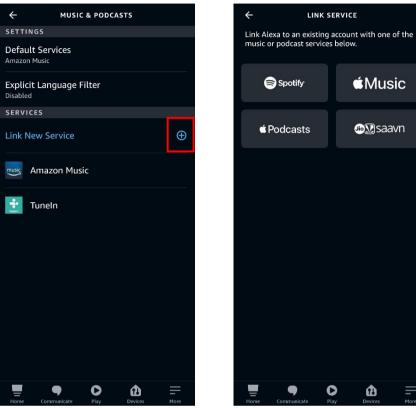
SOP for Setting Preferred Music Streaming Services



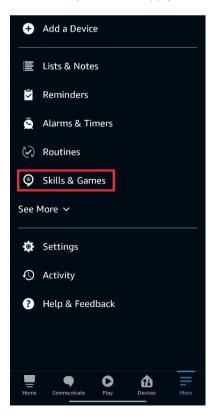
STEP 3 -	STEP 4 -
STEP 3 - • Under the settings page, click on 'Music & Podcasts' under the ALEXA PREFERNECES to change the default services	 Amazon Music would be preselected as Default Services Click on the 'Default Services' option
Flash Briefing	JioSaavn g Gaana
Traffic	≽ Hungama Music
Auto Mode	Tuneln
Sports	
Home Communicate Play Devices More	Home Communicate Play Devices More

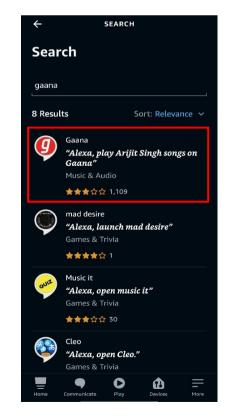
NOTE – In case music streaming services 'Gaana', 'Hungama Music', 'Spotify' etc. are not listed under SERVICES user needs to first link these services to the Amazon Alexa.

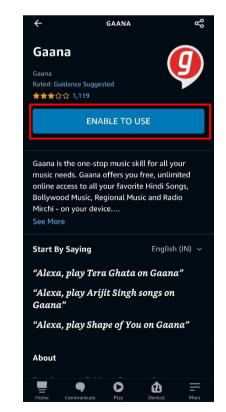
A. Link Alexa to Apple Music, Apple Podcast, Spotify or JioSaavn -Click on the add icon alongside the 'Link New Service' to Link Alexa to these music services

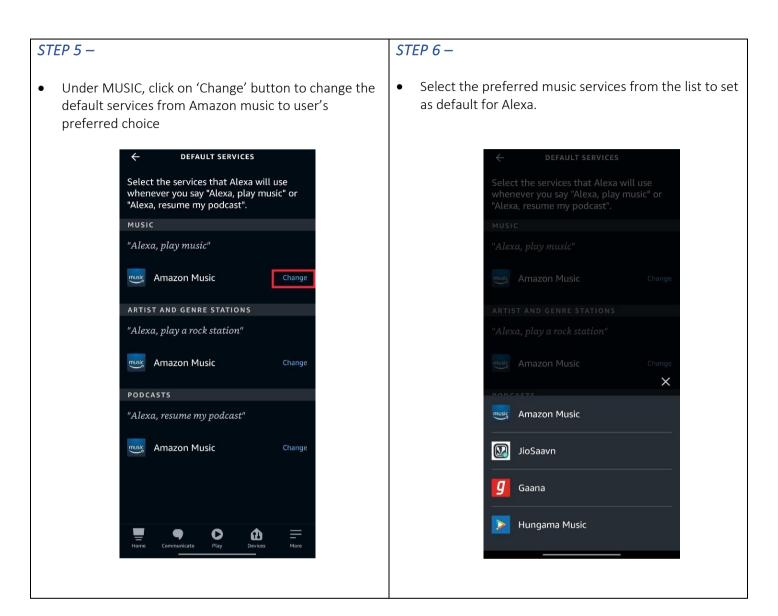


B. Link Alexa to Gaana or Hungama Music – Enable Gaana & Hungama Music skills from the 'Skills and Games' section of the Alexa app first.









NOTE -

• Once the default music services are selected, Alexa will use this to play music whenever user gives the request as "Alexa, play music" across the ecosystem including the XUV700's infotainment