



Back Cover Cruze Brochure 24-2-2011



# CHOOSE TO CRUZE

Introducing the all-new Chevrolet Cruze. A car that breaks stereotypes while staying true to its DNA. Bold. Stylish. Aggressive. It's faster, stronger, safer. Developed by a global design team, the Cruze features a push-button start, Jet Black interiors, twin-cockpit sports car interiors and an exhilarating ride that only people who love to drive understand. The Cruze is a category breaker, a car that's in a class of its own. A car that's value without compromise. **Choose to Cruze.** 

Cruze Brochure 24-2-2011



### **CHOOSE A DIESEL ROCKET**

The Cruze is designed for those who love a powerful drive. With driver-focused thinking and technology that delivers maximum fuel efficiency. With the biggest and the meanest engine in its class, it effortlessly combines muscular performance with dynamic smoothness.

### NEXT GENERATION VARIABLE GEOMETRY TURBO COMMON RAIL DIRECT INJECTION (VCDi) DIESEL ENGINE

The Cruze's powerful 2.0-litre VCDi diesel engine is all about muscle power. The state-of-the-art Variable Geometry Turbocharger (VGT) gives excellent throttle response, particularly during pick-up from low speeds. The high-performance Common Rail Direct Injection system improves fuel economy and reduces emissions. The Exhaust Gas Recirculation (EGR) contributes to increased power with a running refinement of reduced noise and vibration. With 150PS of power and 327 Nm of torque, the Cruze is ready to growl.

#### 6-SPEED AUTOMATIC TRANSMISSION

Precisely attuned to maximise the dynamic performance of the Cruze, the 6-speed Automatic Transmission delivers superb gearshifts without any loss of power and momentum. The fully-electronic system offers a clutch-to-clutch shift operation for precision and smoothness. A wide spread gear ratio for quicker acceleration. A sixth gear for increased fuel economy at cruising speeds. Enjoy the power at your fingertips.



**AUTOMATIC TRANSMISSION** 

Page-2 Page-3 Cruze Brochure 24-2-2011





DYNAMIC DESIGN



DUAL BEZEL DESIGN HEADLAMPS



TAIL LAMPS



16" ALLOY WHEELS

### **CHOOSE BIG AND BOLD**

Whether stationary or on the move, the big and bold nature of the Cruze never fails to make an immediate impression. From its dynamic coupé-like proportions to its signature muscular front grille, there is nothing meek about the car. It's longer, wider, meaner and the biggest car in its class – both in size and attitude.

- 1 DYNAMIC DESIGN WITH A WIDE TRACK, LONG WHEELBASE AND CRISP SCULPTED SHOULDER LINES
- 2 DUAL BEZEL DESIGN HEADLAMPS
- 3 SPLIT-DESIGN TAIL LAMPS
- 4 LARGE 16" ALLOY WHEELS

Page-4 Page-5 Cruze Brochure 24-2-2011





**INSTRUMENT CLUSTER** 



STEERING WHEEL



### **CHOOSE SOPHISTICATED INTERIORS**

Built on an all-new architecture and philosophy, the Cruze's interior has a new dimension of style and sophistication. The Corvette inspired dual-cockpit. The ergonomically designed steering wheel. The ice-blue illuminated dashboard. All these features combine to create an ambience that is designed to make the driver feel good.

#### 1 THREE-GAUGE INSTRUMENT CLUSTER

Centre-positioned Driver Information Display sets out digital text information like odometer, average fuel, fuel consumption and average speed. Plus its ice-blue dash illumination heightens cabin sophistication and improves instrumentation and easy reading.

#### 2 THREE SPOKE STEERING WHEEL

Thicker rim design enhances grip and feel while driving.

#### **3 INTEGRATED CENTRE STACK**

Advanced integrated centre panel with graphic infotainment display, radio, HVAC controls and a CD player with MP3 compatibility, Bluetooth music streaming and USB port.

ge-6 Page-7 Cruze Brochure 24-2-2011





STORAGE



REVERSE PARKING SENSORS



**AUTO AIR CONDITIONING** 



**TILT & TELESCOPIC STEERING** 

### **CHOOSE SPACE AND CONVENIENCE**

Designed and executed with exacting craftsmanship, the interior is not only luxurious and dynamic but it's also comfortable. From storage compartments to Follow Me Home lights to reverse parking sensors, the Cruze accommodates all your needs.

#### 1 AUTO AIR CONDITIONING

Automatic climate control system maintains constant programmed temperatures, while a pollutant and odour filtration system ensures clean air inside the cabin.

#### 2 TILT AND TELESCOPIC STEERING

Adjustable steering column to give that perfect driving position.

#### **3 REVERSE PARKING SENSORS**

Four sensors send ultrasonic waves when the Cruze is driving in reverse, notifying the driver of the rear object's proximity.

#### 4 STORAGE

Comes with numerous storage compartments, which are functional and convenient for storing objects like sunglasses, bottles and CDs.

#### 5 FOLLOW ME HOME LIGHTING

Headlights to stay on for up to two minutes after locking the car, so that you can see where you are walking. This feature can be programmed through the Smart Screen.

#### 6 ANTI-THEFT MECHANISM AND IMMOBILISER

Prevents the Cruze from starting without the correct key and sounds the horn if an intrusion is attempted.

Page-8 Page-9 Cruze Brochure 24-2-2011









RAIN SENSING WIPERS



CRUISE CONTROL





SMART SCREEN

### **CHOOSE STYLISH FEATURES**

Expansive and feature laden, the Chevrolet Cruze comes with must-haves that are not found in any other car in its class. What you get is comfort, luxury and technology that are beyond your expectations.

#### 1 PASSIVE ENTRY PASSIVE START (PEPS)

Allows operation of central locking system, anti-theft alarm system and ignition and starter system without the use of a mechanical key. This, together with the push-button start, ensures a complete keyless experience.

#### 2 CRUISE CONTROL

Automatically controls the speed with the added advantage of steering mounted controls.

#### **3 RAIN SENSING WIPERS**

Automatically starts when precipitation is detected and adjusts wiper speed based on rain intensity.

#### **4 SMART SCREEN**

A graphic information display on which numerous settings are possible. It also detects outside temperature and shows date and time.

Page-10 Page-11 Cruze Brochure 24-2-2011



Page-12 | Page-13 Cruze Brochure 24-2-2011 |





BLUETOOTH MUSIC STREAMING



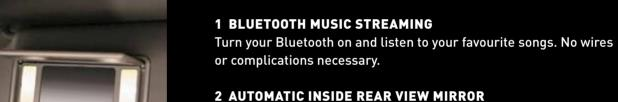
**USB PORT** 



ILLUMINATED VANITY MIRROR

AUTOMATIC INSIDE REAR VIEW MIRROR

## The car now comes with all new luxurious jet black interiors and a host of neat little features that make life at 100 Km/hr an absolute breeze.



Never take your hands off the steering wheel with an automatic mirror adjuster on your steering wheel.

The best-in-class Cruze keeps getting better.

#### 3 USB PORT

Put you pen drive in the USB port next to the driver's hand rest and let the stereo do the rest.

#### 4 ILLUMINATED VANITY MIRROR

**CHOOSE LUXURY** 

Look the part at all times with an illuminated vanity mirror. Perfect for last minute touches.

#### **5 TITANIUM STITCHING**


The Cruze is all about the details. The new titanium stitching in the more luxurious, more comfortable seats makes the Cruze well and truly a class apart.

Page-14 Page-15 Cruze Brochure 24-2-2011



### **CHOOSE 5-STAR SAFETY**

With a precisely designed network of active and passive safety mechanisms, the Chevrolet Cruze is serious about giving you maximum protection. Its 4-wheel disc brakes with Anti-lock Braking System (ABS) and occupant protection system keep you protected every time you drive.



ABS



**DUAL AIRBAGS** 

#### 1 DUAL AIRBAGS

Equipped with dual front airbags.

#### 2 ANTI-LOCK BRAKING SYSTEM (ABS)

Prevents the wheels from locking while braking and allows the driver to maintain steering control, especially on slippery surfaces.

#### 3 ALL WHEEL DISC BRAKE

Provides excellent stopping and stable braking capability, reduces brake noise and enhances pedal feel.

#### 4 FRONT AND REAR CRUMPLE ZONE

Maximises your safety by absorbing the energy from an impact.

#### 5 PEDESTRIAN PROTECTION

A Pedestrian Protection design to the hood and relating hinge structure is to reduce the chance of pedestrians striking the engine block.

#### **6 SAFETY CAGE**

The strong and rigid safety cage has reinforced pillars with tubular bars, which provide optimum protection to passengers.

#### 7 CHILD SEAT PROVISION

Specifically designed to protect children during collisions. They can be secured in any of the three rear seats.

Page-16 Page-17 Cruze Brochure 24-2-2011



### **CHOOSE DYNAMIC DRIVING CONTROL**

Driving fast and hard with competitive precision is an integral part of Chevrolet's DNA. With the same fundamental designs used in Chevrolet's World Touring Car Championship (WTCC) racecars, the Cruze has been designed to race – on and off track. With its specifically engineered wider track, stiff body structure and quick-acting steering and braking systems, it delivers better handling, improved aerodynamic performance and greater sensitivity to set-up changes. The ride just got tighter, faster and better.

#### 1 SUSPENSION

A McPherson strut-type front suspension enables an optimal balance of comfort and handling agility, resulting in a better and quieter performance. At the back, its U-shaped rear suspension with torsion beam and gas-charged shock absorbers ensure a smooth and comfortable ride.

#### 2 STEERING


Quick acting steering systems with excellent on-centre and driver feedback.

Its standard hydraulic power rack-and-pinion power steering is tuned for more responsiveness with a relatively quick reacting ratio.

#### 3 BRAKES

A four-wheel disc brake system provides excellent stopping and stable braking capability. ABS uses input from speed sensors to regulate individual wheel brakes for reduced stopping distances, maximum stability and improved steering ability in braking situations.

Page-18 Page-19 Cruze Brochure 24-2-2011






### **TECH SPECS**

→DIMENSIONS	
Length	4597 mm
Width	1788 mm
Height	1477 mm
Wheelbase	2685 mm
Ground Clearance	165 mm
→ENGINE	
No. of Cylinders	4
Displacement	1991 cc
Power (PS)	150@ 4000 rpm
Torque (Nm)	327@ 2600 rpm
Engine Type	VCDi 16V SOHC
Fuel Efficiency	17.3 kmpl-MT
→SUSPENSION	
Front	McPherson Strut with Linear Cylindrical Coil
	Spring & Tubular Stabiliser Bar System
Rear	Compound Crank Type with Non-Linear,
	Mini -Block Coil Spring
Front & Rear	
Shock Absorbers	Twin Tube Gas Pressure Type
→BRAKES	
Front	Disc
Rear	Disc
$\rightarrow$ TRANSMISSION	
5 Speed Manual	
6 Speed Automatic	
→WHEELS	
6.5 X 16 Alloy	
→TYRES	
205/60 R16	

		LIZ
EXTERIOR		
lloy Wheels hrome Garnish on Window Sill hrome Door Handles & Trunk Lid Garnish lectric Sunroof	•	•
INTERIOR		
et Black and Medium Titanium Dashboard and Door Trims onotone Jet Black Seats with Titanium Stitch terior Colour Scheme ront Centre Armrest with Storage & Sliding Lid ear Seat Armrest with Cupholders strument Cluster Dimmer eather Upholstery eather Steering & Gear Knob		•
		•
COMFORT AND CONVENIENCE		
ower Steering ower Windows with All 4 Express One Touch Down mart Screen lectrically adjustable outside mirrors tegrated Audio System with Radio, CD/MP3 and Aux-in SB port in audio system rogrammable Follow Me Home Headlamps teering Mounted Audio Control uto Climate Control with Air Quality System luminated Vanity Mirror It & Telescopic Steering utomatic Inside rear view mirror luetooth music streaming ower Folding & Heated Outside Mirror ear Park Assist ain Sensitive Wiper System ruise Control telligent Programmable Passive Entry assive Start with Push-Button Ignition On/Off	· · · · · · Tilt	
SAFETY AND SECURITY		
BS ual Airbags kmph Impact Proof Front & Rear Bumpers dvanced Security System hild Seat Provisions mergency Exit System	•	•
ont Fog Lamps		•

Page-22 Page-23 Cruze Brochure 24-2-2011







#### CHEVILOLE

#### Chevrolet Promise:

Assured low maintenance cost.
A commitment from Chevrolet for 3 years /45000 km.
For more details, please contact your nearest
Chevrolet dealer.

Warranty: 3 years/100,000 km (whichever is earlier)









SMS Cruze to 53030 for a test drive. E-mail gmi.cac@gm.com. For detailed terms & conditions, contact us at our 24 hour helpline 30308080 [prefix local STD code when dialling from a mobile phone) or visit our website at www.chevrolet.co.in.

#### Genuine Accessories\*\*

Insist on Chevrolet Genuine Accessories from our authorised dealers.
One year/20,000 km warranty on accessories.

Chevrolet Sales India Pvt. Ltd.

Regd. office & works: Block B, Chandrapura Industrial Estate. Halol - 389351, Dist. Panchmahals. Gujarat.

\*\*Accessories shown in the brochure may not be a part of the standard equipment. Colours and specifications are subject to change without prior notice. Colours shown may not match the actual colours due to printing limitations. Features mentioned and accessories shown will vary by model and may not be a part of the standard equipment. Chevrolet is a registered trademark of General Motors corporation. Some features shown are optional and may be available only on select models. \*As per ARAI test result.

Page-24 Back Inside Cruze Brochure 24-2-2011